The



families of

Pembrokeshire

and

Glamorgan

charts and diagrams

The following colours are used in the diagrams that follow:

RED – primary relatives (my direct ancestor)

BLUE – secondary relative (brother or sister of a primary ancestor, or the spouse of a secondary relative)

GREEN – tertiary relative (child of a secondary relative or their spouse)

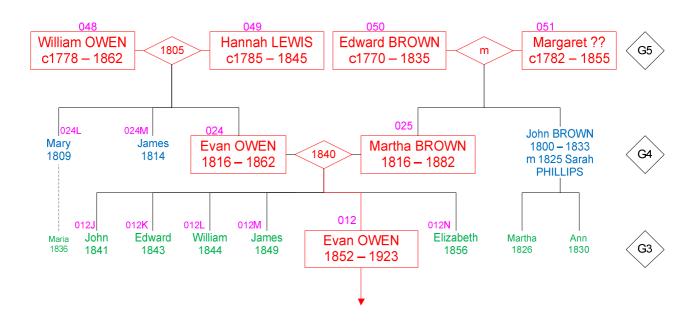
ORANGE – fourth-level relative (child of a tertiary relative)

I hope that the diagrams will make this coding clear.

Research by Chris Green

Noddyshall, Rockshaw Road, Merstham, Surrey, RH1 3DBchris.noddyshall@btinternet.com01737 644145Any errors or omissions should be notified to the address above© Chris Green January 2011

Outline tree of the OWEN descent



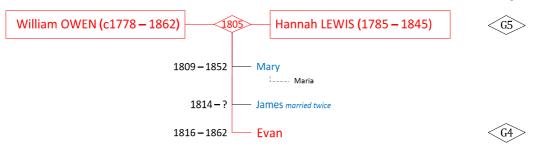
Physical situation of Walton East, Wiston and Robeston Wathen



Wiston is about four miles from each of the other two villages

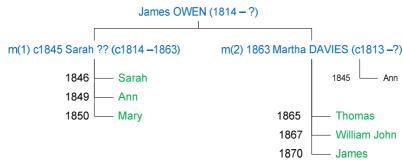
G5 William OWEN and Hannah LEWIS

James OWEN



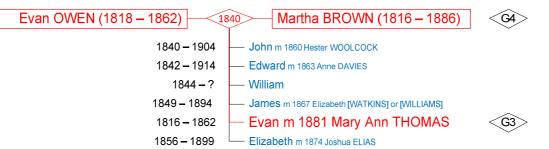
024M

048/049



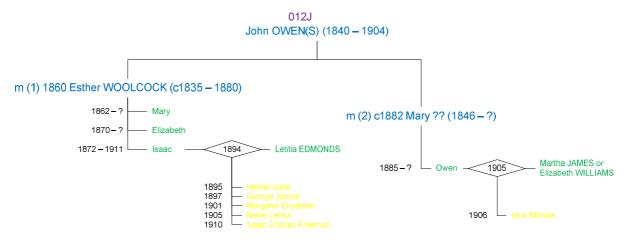
G4 Evan OWEN and Martha BROWN





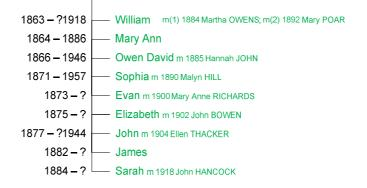
John OWENS

Edward OWENS

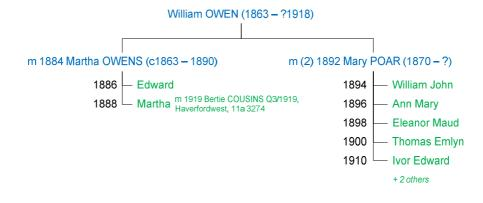


012K

Edward OWENS (1842 - 1914) m 1863 Anne DAVIES (c1843 - 1915)



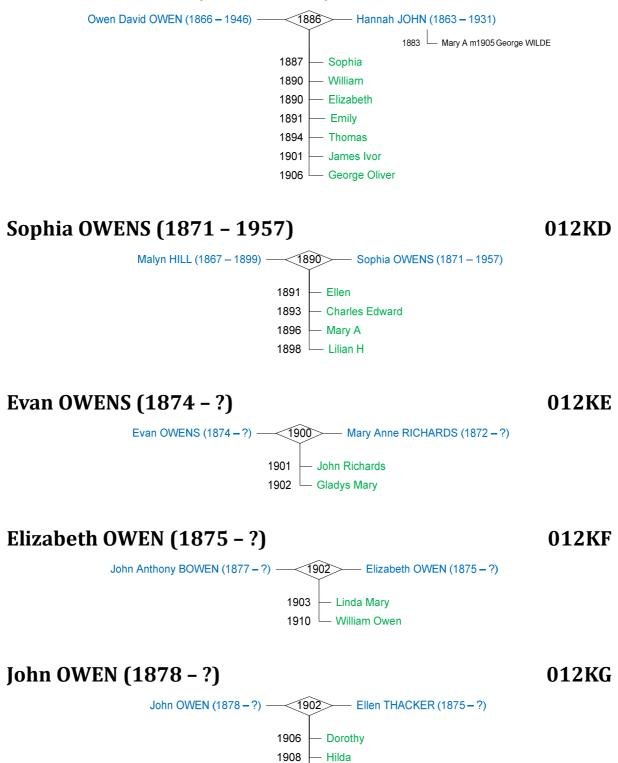
William OWEN (1863 - ?1918)



012KA

012J

Owen David OWEN (1866 - 1946)

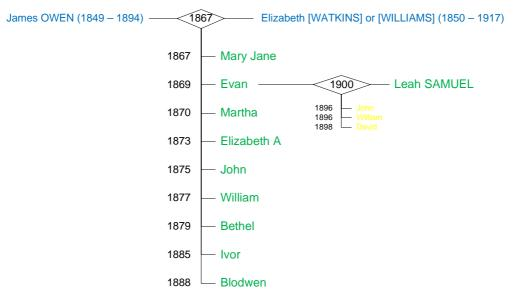


1910

— Edward 1911 - Eleanor

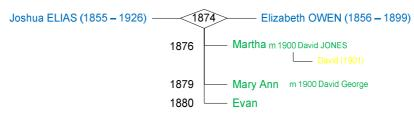
012KC

James OWENS (1849 - 1894)

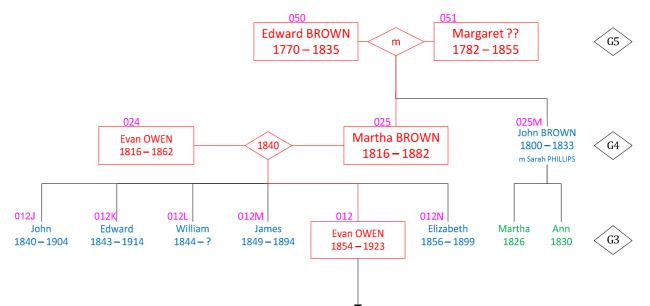


Elizabeth OWEN (1856 - 1899)

012N



The BROWN families



012M